

Financial Results for the H1 of FYE March 2024 (FY2023)

(From April 1, 2023 to September 30, 2023)

November 9, 2023

(Note)

- A two-for-one common stock split was issued on April 1, 2023.
 EPS and cash dividends per share are calculated on the assumption that the stock split was conducted at the beginning of FY2022.
- The H2 and Full-year plan for FY2023 were revised in November.

Contents



- 1. Financial Summary for the H1 of FY2023
- 2. Outlook for the H2 and Full-year of FY2023

Kazuo Kawamura

CEO, President and Representative Director

3. Achieving Sustainable Growth in the Pharmaceutical Segment

Daikichiro Kobayashi

COO (Pharmaceutical Segment), Member of the Board and Executive Officer



1. Financial Summary for the H1 of FY2023

Summary for H1 FY2023 Consolidated Results



(JPY bn)	FY2022	FY2023			FY2023
	H1 Results	H1 Results	YoY Change	vs. H1 Plan	H1 Plan
Net sales	517.5	546.0	+5.5% +28.5	+0.4% +2.0	544.0
(Overseas sales)	56.7	63.6	+12.1% +6.8	-7.9% -5.4	69.0
Operating profit	43.1	44.4	+2.9% +1.2	+38.9% +12.4	32.0
Op. profit margin	8.3%	8.1%	-0.2 pt	+2.3pt	5.9%
Profit attributable to owners of parent	33.3	27.9	-16.4% -5.4	+39.6% +7.9	20.0
EPS (JPY)	118.52	100.13	-18.39	+28.86	71.27

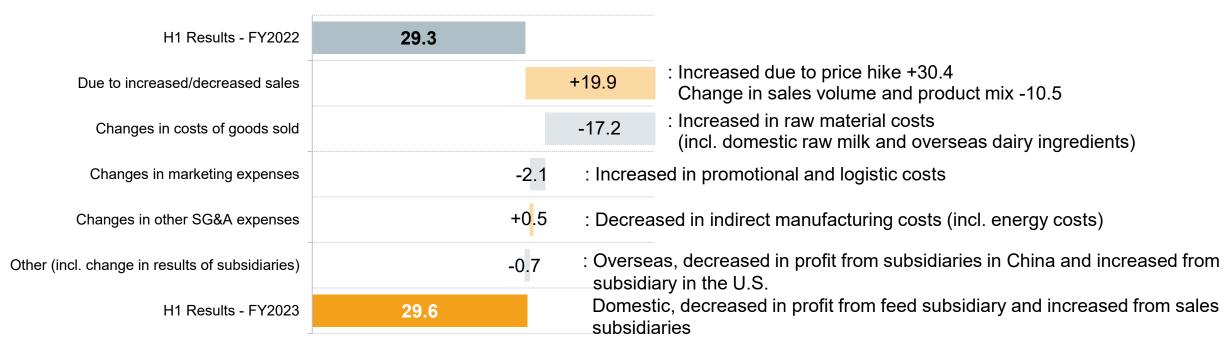
- Sales and operating profit: Increased both in Food and Pharmaceutical segments
- Profit attributable to owners of parent: Decreased significantly
 Recorded share of loss of entities accounted for using equity method and increased tax expense
- Maintained strong profits same as Q1, outperformed the initial plan
- Interim dividend: Increased by JPY 5

Food: Summary – H1 FY2023



(JPY bn)	FY2022 H1 Results	FY2023 H1 Results	YoY Change	vs. H1 Plan	FY2023 H1 Plan
Net sales	420.6	445.4	+5.9% +24.8	+0.9% +4.0	441.4
Operating profit	29.3	29.6	+1.2% +0.3	+14.6% +3.7	25.9

Analysis of changes in operating profit

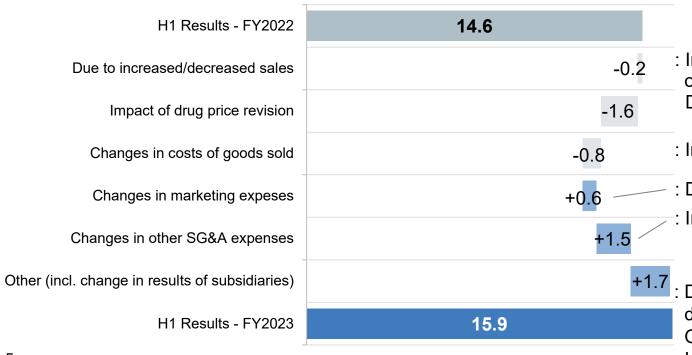


Pharmaceutical: Summary – H1 FY2023



(JPY bn)	FY2022 H1 Results	FY2023 H1 Results	YoY Change	vs. H1 Plan	FY2023 H1 Plan
Net sales	97.1	100.8	+3.8% +3.6	-2.0% -2.0	102.9
Operating profit	14.6	15.9	+8.5% +1.2	+117.8% +8.6	7.3

Analysis of changes in operating profit



: Increased in sales of domestic ethical pharmaceuticals business on higher demand for antibacterial drug Decreased in contract revenues from COVID-19 vaccines

: Increased in raw material costs

: Decreased in costs due to sales efficiency improvement

 Increased in R&D expenses, while decreased in indirect manufacturing costs due to the spin-off of a production site (from indirect manufacturing costs to costs of purchased goods)

: Domestic, increased in profit from manufacturing subsidiaries and decreased in profit from generic drug sales subsidiary Overseas, increased in profit from subsidiaries in Thailand, Spain and India.

Position of FY2023: Period toward Next Medium-Term Business Plan



Our focal points

- Strategies to offset cost increase
 - Penetrate price hikes
 - Continue marketing investment
- Change strategies in core business
 - Recover sales growth and secure stable revenue by pursuing added value
 - Start business restructuring to build a robust foundation for revenue
- Invest management resources in future growth drivers
 - Expand overseas business and develop new vaccine
 - Accelerate development pipelines in the Pharmaceutical segment
 - Venture into new domains and collaborate with startups and venture companies
- Integrate sustainability and business performance



2. Outlook for the H2 and Full-year of FY2023

Revised Outlook for H2 and Full-year of FY2023



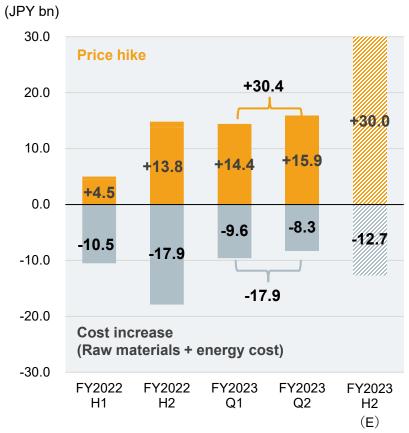
	(JPY bn)	FY2023 H1 Results	YoY Change	FY2023 H2 Plan (Revised)	YoY Change	FY2023 H2 Plan (Int. May)	FY2023 Full-year Plan (Revised)	YoY Change	FY2023 Full-year Plan (Int. May)
ated	Net sales	546.0	+5.5% +28.5	552.4	+1.4% +7.8	558.0	1,098.5	+3.4% +36.3	1,102.0
Consolidated	Operating profit	44.4	+2.9% +1.2	35.5	+10.4% +3.3	46.0	80.0	+6.1% +4.6	78.0
Cons	Profit attributable to owners of parent	27.9	-16.4% -5.4	23.0	-36.0% -12.9	31.0	51.0	-26.5% -18.4	51.0
Food	Net sales	445.4	+5.9% +24.8	445.6	+0.1% +0.6	445.6	891.1	+2.9% +25.4	887.0
Fo	Operating profit	29.6	+1.2% +0.3	31.3	+18.1% +4.8	30.1	61.0	+9.3% +5.1	56.0
rma	Net sales	100.8	+3.8% +3.6	107.2	+7.1% +7.1	112.6	208.1	+5.5% +10.8	215.5
Pharma	Operating profit	15.9	+8.5% +1.2	6.0	-13.8% -0.9	17.7	22.0	+1.3% +0.2	25.0

- Full-year net sales: Downward revision, Full-year operating profit: Upward revision
 - Food: No change in H2 sales, upward revision for H2 operating profit
 - Pharma: Downward revision both in sales and operating profit for H2 due to impact excluding projected contribution amount from ARCT-154
- Full-year profit attributable to owners of parent: Unchanged

Food: Strategies to Overcome Cost Increase



Effects on operating profit



- Covered cost increase by increasing the price
- Price hikes have permeated due to the appeal of added value and sales volume is a recovery trend.

Price Hikes in FY2023

Mar. 2023	Ice cream	+4 to +9%
Apr. 2023	Chocolate and gummy Yogurt Functional Yogurt Cheese SAVAS (powder) SAVAS Milk	+5 to +10% +4 to +6% +4% +6 to +13% +4 to +5% +2 to +7%
May 2023	Infant formula Commercial liquid diet	Approx. +8% +4 to +9%
Jun. 2023	Some of chocolate and gummy	+8%
Aug. 2023	Yogurt Milk	+1 to +3% +4 to +11%
Oct. 2023	Chocolate and gummy	+4 to +24%
Dec. 2023	Cream Butter	Approx. +4% Approx. +7%

Food: Regain Sales of Core Business

Yogurt and Cheese Business (Functional Yogurt)

Yogurt and Cheese

(JPY bn)	EV2022		FY2023	
	FY2023 H1 Results	YoY Change	Full-year Plan (Revised)	YoY Change
Net sales	102.5	+2.2% +2.1	204.7	+1.1% +2.1
Op. Profit	12.6	+4.8% +0.5	25.9	+7.6% +1.8



Meiji Probio Yogurt R-1 drink type The GOLD (commercial product) MSRP: JPY257



Collaborated with Weather News to broadcast the "Stomach Fatigue Index," which calculates the level of fatigue in the body caused by weather

R-1

- Strengthen promotions to encourage customers to take care of their health. Successful in constraining volume reduction following price hikes
- Foster loyal customers with R-1 the GOLD
 Launched for home delivery in June 2023, then released commercially in October 2023
- Working to increase awareness of functions of our proprietary R-1 lactobacillus EPS

LG21

- Foods with functional claims from December 2022
- Focus on promotions that appeal to ease temporary stomach burdens
- Gained new customers, now promoting customer retention

Shibou Taisaku Yogurt (Yogurt for body fat reduction)

- Steadily gained new customers since its launch in October 2022
- Promote recommendations by National Registered Dietitian towards capturing new customers and increasing repeat customers

Food: Regain Sales of Core Business – Yogurt and Cheese Business (Yogurt)

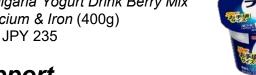
カルシウムと鉄分

Meiji Bulgaria Yogurt

- Recovering sales trends driven by plain yogurt with new manufacturing method
- H1: Promotional campaigns have been successful H2: Strengthening promotions for the 50th anniversary
- Review product mix in H2 to improve profitability
 - Discontinued large-volume (900g) drink yogurt
 - Improve lineups for personal use products

Left: Meiji Bulgaria Yogurt LB81 Plain (180g) MSRP: JPY 141

Right: Meiji Bulgaria Yogurt Drink Berry Mix with Calcium & Iron (400g) MSRP: JPY 235



Meiji Kyusyu Support

(Yogurt for supporting nutrient absorption in vegetables)

- Launched new cup-type yogurt with vegetables in August 2023
- Continue promotions to create new eating habits of vegetables with yogurt



Sales of Yogurt (YoY)

SAVAS Yogurt

- Double-digit growth after expanding the number of cup-type products
- Launched new drink yogurt with increased protein volume in October 2023
- Expand awareness through in-store displays in SAVAS series



Food: Grow Sales of Core Business – Chocolate and Gummy Business



Chocolate and Gummy

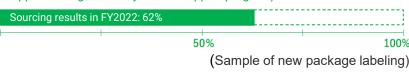
(JPY bn)	EV2022		FY2023		
	FY2023 H1 Results	YoY Change	Full-year Plan (Revised)	YoY Change	
Net sales	44.7	+2.7% +1.1	105.1	+2.2% +2.2	
Op. Profit	3.3	+4.1% +0.1	13.3	+19.3% +2.1	

MCS

Renew packages of chocolate products

- Add logo appealing to Meiji Cacao Support
- · Add the percentage of sustainable cocoa used

By 2026, Meiji aims to achieve a target of 100% sourcing of sustainable cocoa beans (cocoa beans produced in regions where we provide support through the Meiji Cocoa Support program).



Chocolate

- Sales in convenience stores: Favorable
 Due to recovery in consumer activity and increased inbound demand
- Family-size pack chocolate and Nut chocolate:
 Favorable
- Continue to increase product appeal and enhance marketing activities in H2
 - Launched Chocolate Kouka W plus in October, food with two functional claims
 - Promote the development and launch of new and renewal value-added products
 - Spreading understanding of sustainable cacao activities

Chocolate Kouka W plus Cacao 72%

Food with two functional clams, "increase HDL cholesterol" and "help lower blood pressure in people with elevated blood pressure"

Food: Grow Sales of Core Business – Nutrition Business



Nutrition

(JPY bn)	EV0000		FY2023	
	FY2023 H1 Results	YoY Change	Full-year Plan (Revised)	YoY Change
Net sales	64.8	+8.8% +5.2	125.1	+7.1% +8.2
Op. Profit	9.2	+6.8% +0.5	19.2	+31.8% +4.6





Improved cube shape
Conventional shape

New shape





Sports Protein

- Powdered Soy Protein:
 Recovered to be on par year on year
- SAVAS Milk Protein: Gained new customers
 New products with increased protein volume contributed.
- SAVAS: Adopted a new protein ingredient "acid whey" to enhance premiumization and product lineups
- Focus on web promotion

Infant Formula

- Expand market share with significantly growing valueadded products differentiated by proprietary technologies
 - Ready-to-use milk (Liquid): Changed packaging containers to screw cans in May
 - RakuRaku Cube: Renewed in October and launched Large box
- Launched a childcare app, "Akachan Note" as a new communication tool with customers in September

Food: Revitalize B to B business



Expand Sales Channels and Strengthen Innovation Capabilities



Meiji Application Center

- The center for developing recipes and menus for B to B business

Expand sales channels for existing products

- Major CVS chains utilize our yogurt ingredients for their private-label products.
- Additionally, in H2, Meiji Bulgaria Yogurt will be used as an ingredient, making the best use of the brand to celebrate its 50th anniversary.

Newly developed ingredients for B to B business

- Develop and expand sales of Mizuneri Nama *Chocolat*, which can be stored for long periods at room temperature
- Explore the potential use of chocolate as B to B ingredients
- Utilize this knowledge and experience in developing our brands' new products

Food: Accelerate to Grow Overseas Business – The U.S. and Europe



Overseas Business

(JPY bn)	EV2022		FY2023		
	FY2023 H1 Results	YoY Change	Full-year Plan (Revised)	YoY Change	
Net sales	37.5	+18.5% +5.8	78.2	+14.1% +9.6	
Op. Profit	-1.0	 -1.1	-4.1	 -3.1	

Sales by Region (JPY bn) Export/Elimination 78.2 ■ US & Europe Local 68.5 currency SE Asia 4.0 (YoY) 32.4 China +10%+15% 37.5 31.7 17.5 15.2 15.2 12.5 5.9 24.1 **+16**%

FY2022

FY2023

Plan

The U.S.

- Implemented price hikes three times so far
- Aiming for continued stable growth on the strength of having both the high value-added Meiji brand and the reasonably priced Stauffer brand
 - ✓ For further growth of the Meiji brand: Expand production capacity of mainstay *Hello Panda* brand
 - ✓ Stauffer brand increased in demand: Soaring price worked as a tailwind
 - ✓ Improved profitability: Optimizing the number of SKUs

Europe

- Cube-type infant formula under the Danone brand is expanding to more countries
- Currently distributed to; the UK, France, Italy, Estonia, Latvia, and Lithuania

FY2023

H1

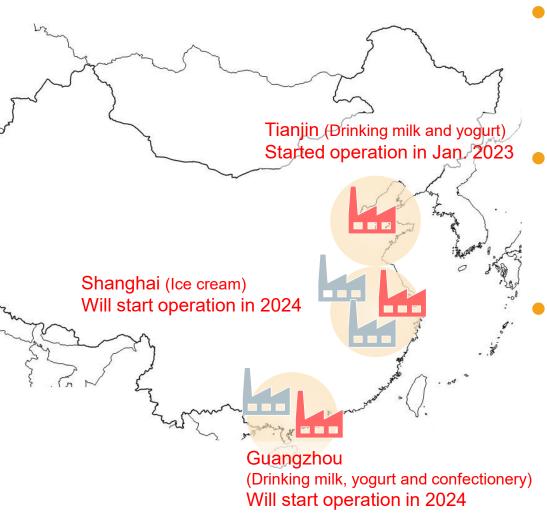
FY2022

H1

Food: Accelerate to Grow Overseas Business – China



Focus on mid-to-high price range with continuing value-added strategy



Confectionery

- Chocolate bar: Favorable
 - Successful package changes
 - Concentrated sales promotion and dissemination as core products
- Launched products for fall and winter with enhanced in-store appeal

Ice cream

- Strong sales, especially of locally developed products, and implemented price hikes
- Concerns about unfavorable weather in summer and an increase in market inventories

Drinking milk and yogurt

- B to B business: Exceeded the plan
 - Expanding business with café chains due to the popularity of the product's taste and high quality
- Products for commercial use cleared the previous year performance but new sales channel development fell short of plans
 - Reviewed product and sales channel strategies and utilized local human resources
 - ✓ To accelerate the development of unique and distinctive products at the local product development center



3. Achieving Sustainable Growth in the Pharmaceutical Segment

Pharmaceutical: Promote Structural Reforms and Build Stable Revenue Platform



Revenue contribution image for ethical pharmaceuticals

Before 2023 Medium-Term Business Plan

Deterioration in growth and profitability due to NHI drug price revisions

No impact from NHI drug price revisions

New drugs/ Generic drugs (incl. Useful drugs)

Vaccine

Major Structural Reforms in the 2023 Medium-Term Business Plan

- Improve profitability through a selection and concentration strategy
 - Strengthen vaccine business
 - Increase sales of new drugs
 - Restructured the Generic Drugs business
- Asset-light initiatives to reduce invested capital
 - Transferred DM Bio Ltd. and Agricultural Chemicals business
 - Integrated Veterinary Drugs business
 - Reviewed R&D structure, including the shutdown of the Yokohama Research Laboratory

Future

New drugs

Generic drugs

Useful drugs (antibacterial drugs)

Vaccine

Improve product lineups to accelerate growth

Grow based on strength areas with increasing demand

Establish a product portfolio with no impact from NHI drug price revisions

Pharmaceutical: Accelerate Growth Through New Drugs



Improve product lineups based on unmet medical needs by leveraging strength areas

ME3208 (Belumosudil)

- The only drug for the treatment of chronic graft-versus-host disease (chronic GVHD) that directly inhibits inflammation and fibrosis
- Having the exclusive right to develop and commercialize ME3208 in Japan and 12 Asian countries
- The U.S.: Launched by Sanofi in August 2021 as Rezurock[®]
- Japan: May 2023, orphan drug designation
 June 2023, New Drug Application (NDA)

Five-in-one combination vaccine *Quintovac*

- All active ingredients are manufactured domestically
- Received marketing authorization in September 2023
- Aiming to supply as a routine vaccine in early FY2024

OP0595 (Nacubactam)

- New β-lactamase inhibitor against antimicrobial resistance (AMR)
- Expect effectiveness alongside existing β-lactams for carbapenem resistant bacteria (CRE)
- Adopted as Cyclic Innovation for Clinical Empowerment (CiCLE) program by AMED. Phase III multi-regional clinical trials are being proceeded

ME3183

- A new selective PDE4 inhibitor (for psoriasis treatment) developed in-house based on the concept of excellent pharmacological activity and emesis avoidance
- Met the primary endpoint in Phase II clinical trial conducted in the U.S. and Canada

Pharmaceutical: Status of COVID-19 Vaccine Development in Japan



	Enterprise and research institute	Modality	Status
1	Daiichi Sankyo Co., Ltd. IMSUT	mRNA vaccine	Aug. 2023 For booster vaccination for adults (against the original variant) Approved Sep. 2023 For booster vaccination for over 12 years of age (against Omicron XBB.1.5 variant) Apply for Approval
2	SHIONOGI & CO., LTD. NIID/ UMN Pharma Inc.	Recombinant protein vaccine	Nov. 2022 For primary and booster vaccination for adults Apply for Approval
3	Meiji Seika Pharma Co., Ltd.	mRNA vaccine (self-amplifying)	Apr. 2023 For primary immunization for adults Apply for Approval Jun. 2023 For booster vaccination for adults Apply for Approval Sep. 2023 Initiation of Phase III clinical trial for booster vaccination for adults (bivalent: original strain and Omicron BA.4-5 subvariant)
4	KM Biologics Co., Ltd. IMSUT/ NIID/ NIBIOHN/ Meiji Seika Pharma Co., Ltd.	Inactivated vaccine	Oct. 2023 Pediatric Phase III clinical trial is in preparation (against Omicron XBB.1.5 variant)
5	VLP Therapeutics	mRNA vaccine (self-amplifying)	Apr. 2023 Initiation of Phase I/II clinical trial for booster vaccination (against novel variant) Dec. 2023 Scheduled to Initiate phase I/II clinical trial for booster vaccination (against novel variant)
6	AnGes, Inc. Osaka University/ Takara Bio Inc.	DNA vaccine	Sep. 2022 Discontinued for Developing

Pharmaceutical: Meaning and Potential of Commercializing Two COVID-19 Vaccines



- Develop multiple vaccines that can be safely administered to children and adults, and Provide new vaccine options in Japan
- ARCT-154 will demonstrate the efficacy, safety, and tolerability of the new selfamplifying mRNA technology* vaccine first in the world. Meiji will lead the world.

in vaccine development

- Build a domestic production structure that can rapidly respond to variants that may occur in the future
- Contribute to creating a structure for preparing for the next unknown infectious disease

Contribute to the government's policy to strengthen vaccine development and production structures for ensuring the provision of vaccines to the nation's residents without being influenced by conditions overseas

mRNA drugs and vaccines manufacturing site of ARCALIS, Inc.** in Minami-soma City



Solidify competitive advantage as a group deeply involved in the infectious disease area



Appendices

Consolidated Financial Results – H1 FY2023



(JPY bn)	FY2023		
	H1 Results	YoY Change	Main factors for the change
Net sales	546.0	+5.5% +28.5	— Details on p 3-5
Operating profit	44.4	+2.9% +1.2	— Details on p 3-5
Non-operating profit	1.8	-22.9% -0.5	Share of profit of entities accounted for using equity method (-0.6)Foreign exchange gains (+0.1)
Non-operating expenses	2.8	+72.1% +1.1	- Share of loss of entities accounted for using equity method (+1.5)
Ordinary profit	43.4	-1.1% -0.4	_
Extraordinary income	7.7	+13.5% +0.9	 Gain on sales of investment securities (+2.7) Gain on sales of shares of subsidiaries and associates (+1.6) Gain on sales of non-current assets (-4.0)
Extraordinary losses	3.1	+28.3% +0.6	- Loss on sale of shares of subsidiaries and associates (+0.5)
Profit before income taxes	48.0	-0.5% -0.2	_
Income taxes-total	17.6	+31.3% +4.2	_
Profit (loss) attributable to non- controlling interests	2.4	+68.9% +1.0	
Profit attributable to owners of parent	27.9	-16.4% -5.4	_

Financial Position as of September 2023



(JPY bn)	Results		
	as of Sep. 2023	Change	Main Factors for Change
Current assets	538.0	+14.3% +67.1	Notes and accounts receivable-trade (+41.4)Cash and deposits (+18.5)
Non-current assets	669.7	+0.7% +4.4	- Land (+8.1) - Investment securities (+6.2) - Construction in progress (-10.1)
Total assets	1,207.7	+6.3% +71.5	_
Current liabilities	302.5	+13.6% +36.3	 Short-term borrowings (+19.9) - Notes and accounts payable-trade (+11.6) Income taxes payable (+4.6)
Non-current liabilities	118.5	-0.1% -0.1	- Long-term borrowings (-2.0) - Retirement benefit liability (+0.6)
Total liabilities	421.1	+9.4% +36.2	_
Shareholders' equity	680.8	+2.4% +15.6	- Retained earnings (+14.6)
Accumulated other comprehensive income	64.4	+37.8% +17.6	 Foreign currency translation adjustments (+12.7) Valuation difference on available-for-sale securities (+4.5)
Non-controlling interests	41.4	+5.1% +2.0	_
Total net assets	786.6	+4.7% +35.3	
Interest bearing debt	82.3	+27.9% +17.9	- Short-term borrowings (+19.9)
Equity ratio	61.7%	-1.0 pt	_

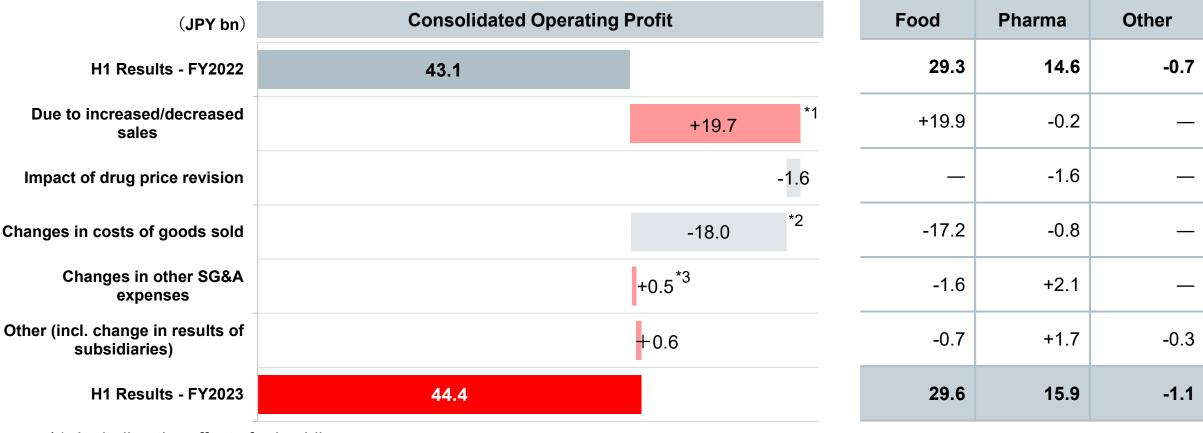
Consolidated Cash Flows for H1 FY2023



(JPY bn)	FY2023 H1 Results	YoY Change	Main Factors for Change
Cash flows from operating activities	25.8	+0.7	 Change in inventories (+11.4) Change in trade payables (+9.0) Income taxes paid (+6.4) Change in trade receivables (-22.7) Loss (gain) on sale of investment securities (-2.7)
Cash flows from investing activities	-15.3	+10.6	 Purchase of property, plant and equipment (+8.6) Proceeds from sales of shares of subsidiaries resulting in change in scope of consolidation (+3.5)
Free cash flows	10.5	+11.3	

Analysis of Operating Profit – H1 FY2023





^{*1:} Including the effect of price hikes

(Breakdown)

*2: [Food] Increase in raw materials costs (incl. domestic raw milk and overseas dairy ingredients): -17.2

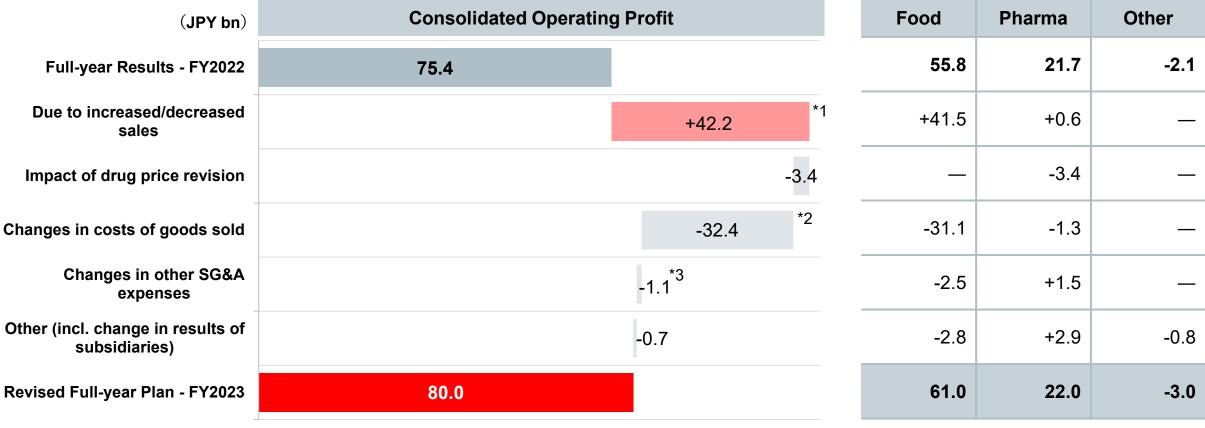
[Pharma] Increase in raw materials costs: -0.8

*3: [Food] Increase in marketing expenses: -2.1, Decrease in other costs: +0.5

[Pharma] Increase in R&D expenses -0.8, Decrease in marketing expenses: +0.6, Decrease in other costs: +2.3

Analysis of Consolidated Operating Profit – FY2023





^{*1:} Including the effect of price hikes

(Breakdown)

*2: [Food] Increase in raw materials costs (incl. domestic raw milk and overseas dairy ingredients): -31.1

[Pharma] Increase in raw materials costs: -1.3

*3: [Food] Increase in marketing expenses: -4.6, Decrease in other costs: +2.1

[Pharma] Increase in R&D expenses -4.3, Decrease in marketing expenses: +0.0, Decrease in other costs: +5.8

Outlook for FY2023



(JPY bn)	FY2022		FY2023		FY2023	
	Full-year Results	YoY Change	Full-year Plan (Revised)	YoY Change	Full-year Plan (Int. May)	YoY Change
Net sales	1,062.1	+4.8% +49.0	1,098.5	+3.4% +36.3	1,102.0	+3.8% +39.8
Operating profit	75.4	-18.8% -17.4	80.0	+6.1% +4.6	78.0	+3.4% +2.5
Op. profit margin	7.1%	-2.1 pt	7.3%	+0.2 pt	7.1%	-0.0 pt
Profit attributable to owners of parent	69.4	-20.7% -18.0	51.0	-26.5% -18.4	51.0	-26.5% -18.4
EPS (JPY)	247.39	-56.24	182.89	-64.5	181.73	-65.65
Cash dividends per share (JPY)	90	+5	95	+5	95	+5
Dividend payout ratio	36.4%	+8.4 pt	51.9%	+15.6 pt	52.3%	+15.9 pt
ROE	10.0%	-3.5 pt	7.0%	-3.1 pt	7.0%	-3.0 pt
ROIC	6.3%	-2.1 pt	6.5%	+0.2 pt	6.5%	+0.2 pt
Capital expenditures	72.1	-22.5% -20.9	64.9	-10.0% -7.2	62.8	-12.8% -9.2
Cash flows from operating activities	85.0	-33.3% -42.5	58.5	-31.2% -26.5	60.0	-29.4% -25.0
Free cash flows	48.2	-51.7% -51.6	4.0	-91.7% -44.2	10.0	-79.3% -38.2

Food: Net sales and Op. Profit by Business



(JPY bn)		FY2022 Full-year Results	FY2023 H1 Results	YoY Change	FY2023 H2 Plan (Revised)	YoY Change	FY2023 Full-year Plan (Revised)	YoY Change
Voguet 9 aboos	Net sales	202.5	102.5	+2.2% +2.1	102.1	+0.0% +0.0	204.7	+1.1% +2.1
Yogurt & cheese	Op. profit	24.1	12.6	+4.8% +0.5	13.3	+10.4% +1.2	25.9	+7.6% +1.8
Nutrition	Net sales	116.8	64.8	+8.8% +5.2	60.2	+5.2% +3.0	125.1	+7.1% +8.2
Nutrition	Op. profit	14.6	9.2	+6.8% +0.5	10.0	+68.1% +4.0	19.2	+31.8% +4.6
Chocolate &	Net sales	102.8	44.7	+2.7% +1.1	60.3	+1.8% +1.0	105.1	+2.2% +2.2
gummy	Op. profit	11.1	3.3	+4.1% +0.1	9.9	+25.5% +2.0	13.3	+19.3% +2.1
Drinking milk	Net sales	71.5	38.3	+4.2% +1.5	36.9	+6.4% +2.2	75.2	+5.2% +3.7
Drinking milk	Op. profit	-2.5	-1.1	-0.3	-1.1	+0.5	-2.3	+0.1
P to P	Net sales	71.1	37.6	+14.5% +4.7	41.7	+8.9% +3.4	79.3	+11.5% +8.1
B to B	Op. profit	3.0	2.3	+137.4% +1.3	3.3	+63.0% +1.3	5.7	+87.2% +2.6

Food: Net sales and Op. Profit by Business



(JPY bn)		FY2022	FY2023	FY2023			FY2023	
		Full-year Results	H1 Results	YoY Change	H2 Plan (Revised)	YoY Change	Full-year Plan (Revised)	YoY Change
Frozen dessert&	Net sales	57.9	33.8	+5.1% +1.6	26.7	+3.9% +1.0	60.6	+4.6% +2.6
ready meal	Op. profit	3.2	2.9	+6.0% +0.1	0.9	+90.1% +0.4	3.8	+19.1% +0.6
Overseas	Net sales	68.5	37.5	+18.5% +5.8	40.6	+10.3% +3.8	78.2	+14.1% +9.6
Overseas	Op. profit	-0.9	-1.0	 -1.1	-3.0	 -1.9	-4.1	-3.1
Other/ domestic	Net sales	174.1	85.8	+2.9% +2.3	76.8	-15.3% -13.8	162.6	-6.6% -11.4
subsidiaries	Op. profit	3.0	1.3	-40.4% -0.9	-2.0	 -2.8	-0.7	-3.8

Food: Analysis of Operating Profit by Business – H1 FY2023



(JPY bn)	Segment Total	Yogurt & Cheese	Nutrition	Chocolate & gummy	Drinking milk	B to B	Frozen dessert & ready meal	Overseas	Other/ domestic subsidiaries
H1 Operating Profit – FY2022	29.3	12.0	8.6	3.2	-0.8	1.0	2.7	0.0	2.3
Due to increased/decreased sales	+19.9	+3.9	+4.8	+2.4	+2.1	+4.1	+2.3	+0.4	-0.2
Changes in COGS	-17.2	-3.3	-4.2	-2.3	-2.5	-2.0	-1.6	-0.5	-0.8
Changes in other SG&A expenses	-1.6	-0.5	-0.1	+0.0	-0.2	-0.8	-0.5	-0.3	+0.7
Change in marketing expenses	-2.1	-0.7	-0.1	-0.3	-0.3	-0.2	-0.6	-0.3	+0.4
Change in other expenses (R&D expenses)	+0.5 (-0.4)	+0.2	-0.0	+0.3	+0.1	-0.5	+0.1	+0.0	+0.3
Other (incl. change in results of subsidiaries)	-0.7	+0.5	+0.0	-0.0	+0.3	+0.0	-0.0	-0.8	-0.7
H1 Operating Profit – FY2023	29.6	12.6	9.2	3.3	-1.1	2.3	2.9	-1.0	1.3

Food: Analysis of Operating Profit by Business – FY2023 (Revised Plan)



(JPY bn)	Food Segment Total	Yogurt & cheese	Nutrition	Chocolate & gummy	Drinking milk	B to B	Frozen dessert & ready meal	Overseas	Other/ domestic subsidiaries
Operating Profit – FY2022 Results	55.8	24.1	14.6	11.1	-2.5	3.0	3.2	-0.9	3.0
Due to increased/decreased sales	+41.5	+8.8	+10.6	+6.7	+5.3	+7.7	+3.7	+0.5	-1.8
Changes in COGS	-31.1	-6.4	-5.2	-4.6	-4.7	-4.3	-2.4	-0.5	-2.9
Changes in other SG&A expenses	-2.5	-0.9	-0.7	+0.4	-0.5	-0.7	-0.6	-0.9	+1.4
Change in marketing expenses	-4.6	-1.3	-0.7	-0.4	-0.8	-0.2	-0.7	-1.0	+0.5
Change in other expenses (R&D expenses)	+2.1 (-0.8)	+0.4	+0.0	+0.7	+0.3	-0.5	+0.2	+0.2	+0.8
Other (incl. change in results of subsidiaries)	-2.8	+0.3	-0.0	-0.4	+0.1	-0.0	-0.1	-2.3	-0.5
Operating Profit – FY2023 Plan (Revised)	61.0	25.9	19.2	13.3	-2.3	5.7	3.8	-4.1	-0.7

Food: Sales by Main Product for FY2023

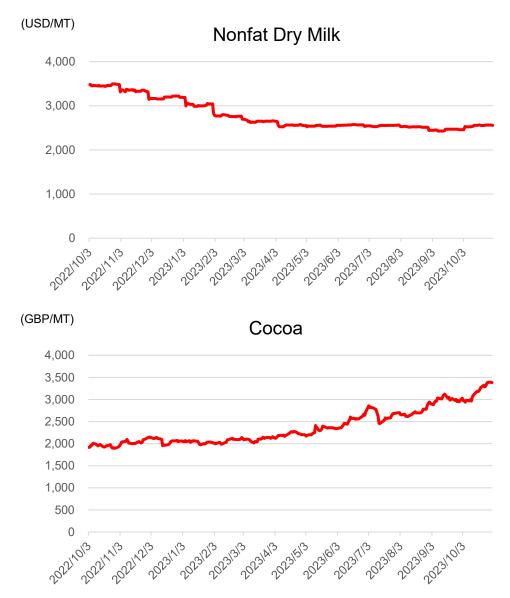


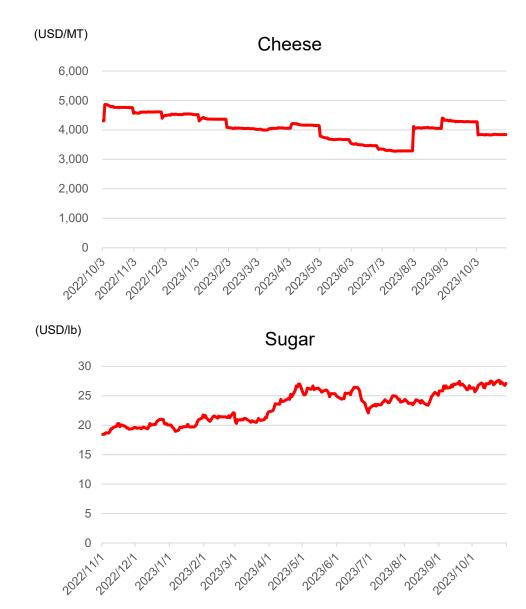
(JPY bn)	FY2022 Full-year Results	FY2023 H1 Results	YoY Change	FY2023 H2 Plan (Revised)	YoY Change	FY2023 Full-year Plan (Revised)	YoY Change
Yogurt	76.1	39.6	-0.7%	36.5	+0.8%	76.1	+0.0%
Functional yogurt	95.4	46.7	+3.4%	50.6	+0.8%	97.3	+2.0%
Cheese	28.2	14.0	+4.1%	14.6	-0.9%	28.6	+1.5%
Chocolate	99.1	41.9	+5.0%	61.6	+4.1%	103.6	+4.5%
Infant formula and enteral formula	67.3	35.6	+6.7%	34.9	+2.8%	70.5	+4.8%
Sports nutrition (incl. SAVAS Milk Protein)	45.2	26.7	+11.8%	23.0	+7.5%	49.6	+9.8%
Drinking milk, milk for home delivery	72.3	38.7	+3.9%	35.3	+0.8%	74.0	+2.4%
Ice cream	41.6	28.2	+10.3%	16.9	+5.4%	45.1	+8.4%

^{*} Not calculated as net sales after applying revenue recognition accounting standards

Market Prices of Main Raw Materials Imported







Pharmaceutical: Net sales and Op. Profit by Business



(JPY bn)		FY2022			FY2023		FY2023	
		Full-year Results	FY2023 H1 Results	YoY Change	H2 Plan (Revised)	YoY Change	Full-year Plan (Revised)	YoY Change
Domestic ethical	Net sales	100.1	50.3	+5.8% +2.7	54.0	+2.6% +1.3	104.3	+4.1% +4.1
pharmaceuticals	Op. profit	10.1	5.1	-3.9% -0.2	3.1	-34.1% -1.6	8.3	-18.0% -1.8
Overseas ethical	Net sales	51.4	26.0	+4.1% +1.0	29.1	+10.6% +2.7	55.2	+7.4% +3.8
pharmaceuticals	Op. profit	7.7	4.9	+35.3% +1.2	2.0	-50.3% -2.0	6.9	-9.7% -0.7
Human vaccines	Net sales	34.7	19.3	+0.4% +0.0	18.5	+19.3% +2.9	37.8	+8.8% +3.0
Hulliali vaccilies	Op. profit	2.4	5.3	+10.8% +0.5	0.3	<u> </u>	5.6	+131.0% +3.2
Veterinary drugs*	Net sales	10.8	5.1	-3.4% -0.1	5.5	-0.1% -0.0	10.6	-1.7% -0.1
veterinary drugs	Op. profit	1.4	0.4	-45.4% -0.3	0.6	-1.0% -0.0	1.0	-25.2% -0.3

Pharmaceutical: Analysis of Operating Profit – H1 FY2023



(JPY bn)	Segment Total	Domestic ethical pharmaceuticals	Overseas ethical pharmaceuticals	Human Vaccine	Veterinary drug
H1 Operating Profit – FY2022	14.6	5.4	3.6	4.8	0.7
Due to increased/decreased sales	-0.2	-0.5	+0.4	-0.2	_
Impact of drug price revision	-1.6	-1.6	_	_	_
Changes in COGS	-0.8	-0.2	-0.6	+0.0	
Changes in other SG&A expenses	+2.1	+2.1	-0.0	-0.0	_
Change in marketing expenses	+0.6	+0.7	+0.0	-0.1	_
Change in other expenses (R&D expenses)	+1.5 (-0.8)	+1.4	-0.0	+0.0	_
Other (incl. change in results of subsidiaries)	+1.7	-0.0	+1.4	+0.7	-0.3
H1 Operating Profit – FY2023	15.9	5.1	4.9	5.3	0.4

Pharmaceutical: Analysis of Operating Profit – FY2023 (Revised Plan)



(JPY bn)	Segment Total	Domestic ethical pharmaceuticals	Overseas ethical pharmaceuticals	Human Vaccine	Veterinary drug
Operating Profit – FY2022 Results	21.7	10.1	7.7	2.4	1.4
Due to increased/decreased sales	+0.6	-0.9	+0.3	+1.3	_
Impact of drug price revision	-3.4	-3.4	<u>—</u>	<u>—</u>	<u>—</u>
Changes in COGS	-1.3	-0.4	-0.9	+0.0	
Changes in other SG&A expenses	+1.5	+2.5	-1.0	-0.1	_
Change in marketing expenses	+0.0	+0.6	-0.3	-0.2	<u> </u>
Change in other expenses (R&D expenses)	+1.4 (-4.3)	+2.0	-0.7	+0.2	_
Other (incl. change in results of subsidiaries)	+2.9	+0.4	+0.9	+2.0	-0.3
Operating Profit – FY2023 Plan (Revised)	22.0	8.3	6.9	5.6	1.0

Pharmaceutical: R&D Pipeline - 1



	Code No. (Generic Name)	Efficacy Classification	Target Disease	Stage
Infectious disease	OP0595* (Nacubactam)	β-lactamase inhibitor	Infections caused by carbapenem-resistant bacteria	Phase III (Japan, Overseas)**
	ME3208 (Belumosudil)	ROCK2 inhibitor	Chronic Graft Versus Host Disease	Filed (Japan, South Korea, Taiwan)
New	DMB-3115 Biosimilar		Plaque psoriasis/ Psoriatic arthritis/ Crohn's disease/ Ulcerative colitis	Filed (Overseas) Phase I
New fields	HBI-8000 (Tucidinostat)	Histone deacetylase (HDAC) inhibitor	Unresectable or metastatic melanoma	Phase III (Japan, Overseas)**
	ME3183*	Selective PDE4 inhibitor	Psoriasis	Phase II (Overseas)
	HBI-8000 (Tucidinostat)	Histone deacetylase (HDAC) inhibitor	Relapsed or refractory B-cell non-Hodgkin's lymphoma	Phase lb / II (Japan)

Pharmaceutical: R&D Pipeline - 2



	Code No. (Generic Name)	Efficacy Classification	Target Disease	Stage
	KD-370	Vaccine	Pentavalent vaccine against diphtheria, tetanus, pertussis, poliovirus, and haemophilus influenza type b	Approved (Japan)
	ARCT-154	Vaccine	Self-amplifying mRNA vaccine against COVID-19	Filed (Japan)
	ARCT-2301	Vaccine	Self-amplifying mRNA vaccine against COVID-19 (Bivalent: Original strain and Omicron strain)	Phase III (Japan)
Vac	KD-414	Vaccine	Inactivated vaccine against COVID-19 (Adults)	Phase III (18-40 years old, Japan)**
Vaccine	KD-414	Vaccine	Inactivated vaccine against COVID-19 (Pediatric)	Phase III (6 months - 11 years old, Japan)
	KD-414	Vaccine	Inactivated vaccine against COVID-19 (Pediatric, Omicron strain)	Phase III (6 months - 12 years old, Japan)
	KD2-396	Vaccine	Hexavalent vaccine against diphtheria, tetanus, pertussis, poliovirus, haemophilus influenza type b, and Hepatitis B virus	Phase II (Japan)
	KD-382	Vaccine	Quadrivalent vaccine against dengue fever	Phase I (Overseas)

*Discovered in-house **Multi-Regional Clinical Trials

Pharmaceutical: R&D Pipeline - 3



	Code No.	Efficacy Classification	Stage
Veterinary Drugs	ME4137	Injectable antibacterial drug for cattle	Filed (Japan)
	ME4137	Injectable antibacterial drug for swine	Filed (Japan)
	KD-412*	Vaccine for cattle	Filed (Japan)
	MD-22-3002	Anti-inflammatory drug for cattle, swine and horse	Filed (Japan)
	ME4305*	Antibacterial drug for cattle	Under development
	MD-22-1001-1	Injectable antibacterial drug for cattle	Under development
	ME4406*	Feed Additive	Under development

*Discovered in-house

Now ideas for wellness



- Information in this material is not intended to solicit sale or purchase of shares in Meiji Holdings. The final decision relating to investments should be made based on the judgment of users themselves.
- Business forecasts and other forward-looking statements are based on information available at the time of the release of this presentation and reasonable assumptions made by the Company. Actual results could differ materially from forecasts due to various factors.
- The earnings summary is not subject to audit.
- Although this material includes information concerning pharmaceutical products (including those currently under development), such descriptions are not intended to advertise the products or provide any medical advice.